TOTO®

TBW02010U4

Square Handshower 1 Mode

FEATURES

- WaterSense® certified high-efficiency 1.75 gpm (6.6 lpm)
- ø4-5/16" Single spray handshower
- Balanced Comfort Wave[™] technology with wide coverage rinse & wash
- Rubber nozzles to prevent limescale build-up
- Meets 2018 California water efficiency appliance CEC regulations
- Shower hose sold separately



#CP Polished Chrome #PN Polished Nickel #BN Brushed Nickel

CODES/STANDARDS

- Meets or exceeds ASME A112.18.1/CSA B125.1
- Certifications: IAPMO(cUPC), EPA WaterSense,
 State of Massachusetts and others
- Code Compliance: UPC, IPC, NSPC, NPC Canada, DoE, CEC and others
- Complies with CA Prop 65 warning requirements





PRODUCT SPECIFICATION

Product shall be TOTO Model TBW02010U4#____. Product shall have maximum flow rate of 1.75 gpm (6.6 lpm). Product shall have balanced Comfort Wave technology with wide coverage overlaying rinse & wash. Product shall have rubber nozzles to prevent limescale build-up. Product shall meet 2018 California water efficiency appliance CEC regulations. Product shower hose sold separately.

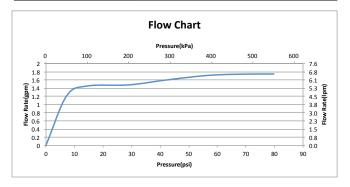




Square Handshower 1 Mode

SPECIFICATIONS

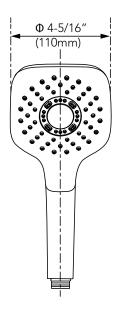
Material	ABS & POM
Maximum Flow Rate	1.75 gpm (6.6 lpm)
Warranty	Limited Lifetime for Residential Use One Year for Commercial Use
Shipping Weight	1.1 lbs
Shipping Dimensions	10-3/4"L x 5-1/8"W x 3-3/4"H

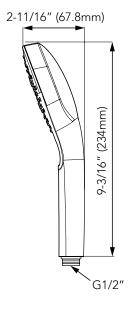


INSTALLATION NOTES

For use with TS101W60: Shower hose (Sold separately)

DIMENSIONS





TOTO_®